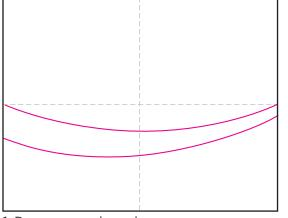
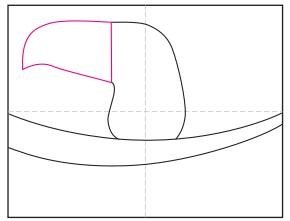
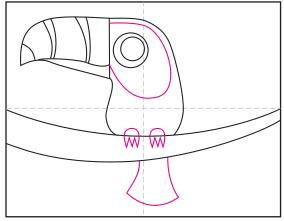
Draw a Toucan



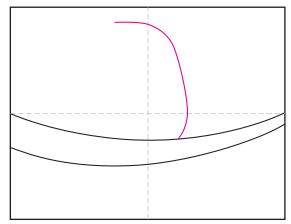
1. Draw a curvy branch.



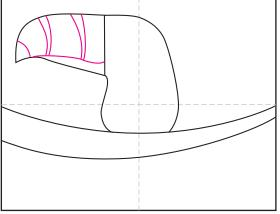
4. Attach a large beak.



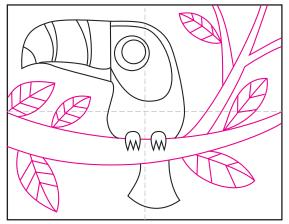
7. Add line around the eye, claws and tail.



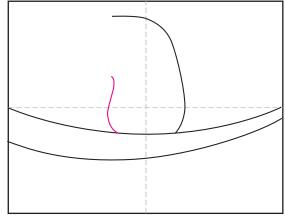
2. Draw one side of the body.



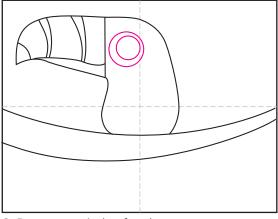
5. Add the beak details shown.



8. Fill the background with branches, leaves.



3. Draw the other side, with opening for beak.



6. Draw two circles for the eye.



9. Trace with a marker and color.

